DRIVERS BRIEFING MINI DOC 3.11





Important details of this event are written in the Official Briefing Notes; you will find it in the driver kit, please read it carefully.

BRIEFING NOTES IN ENGLISH & ITALIAN

THE OFFICIALS DURING THE EVENT

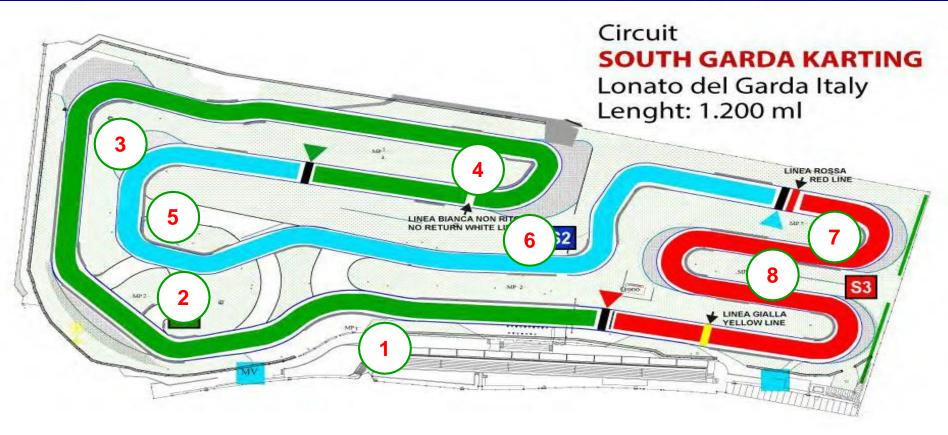


Chairman of the Panel Mrs. Paola Acerbi

Technical Delegate
Mr. Marcello Somera
Chief Medical Officer
Dott. Madoglio Graziano

Race Direction
Mr. Pasquale Lupoli
Mr. Marco Carlino





Side of the Pole Position – LEFT 8 Marshall Post

Race Distance

Manches: 8 Laps

Repechage: 8 Laps

Prefinal: 10 Laps

Final: 10 Laps










You must use <u>YOUR</u> Transponder and Unilog during <u>each session!!</u>
(Practice, Warm up, Qualy, Heats and Final)








If you don't use the transponder

REPAIR AREA IN



REPAIR AREA



REPAIR AREA OUT



Retake the track out the limit of the corner White Line is the limit for the start



QUALIFYING PRACTICE SESSIONS:

In accordance to the timing,
1 Qualifying Practice session
is scheduled.

(06 MINUTES)

If a Driver stops in the Repairs Area or in the Servicing Park, it will be final. He/she shall not be allowed to start again.



QUALIFYING PRACTICE SESSIONS:





Before the start of Manches/Final LIMIT FOR MECHANICS' ASSISTANCE 3 Minutes before the scheduled start time, the the Mechanics must leave the Assembly Area

The Assembly Area close 5' minutes before the Start

INFORMATION Sporting Regulation

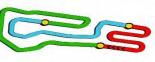
RACE

 If a Driver starts from the Assembly Area after the intervention of a Mechanic, he will take the start from the back of the formation, irrispective of the number of the Formation Laps.



Parma Sont Motorsport organization











Starting Procedure

• → 1 Warm up lap: normal track layout

• → 1 Formation lap: short cut P7





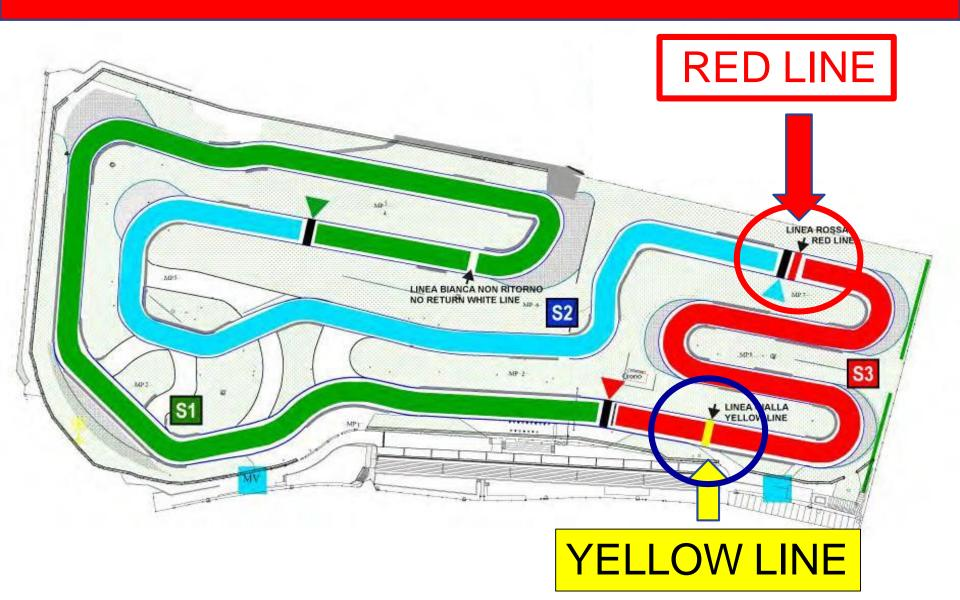




During Formation Lap

- No overtake the poleman
- No stops
- No excessive tyres warming
- Formation in 2 lines at Post 6

It's forbidden to overtake from Red Line to Starting Line –Yellow Line






STARTING PROCEDURE




Start Light Procedure



RED LIGHTS ON: SLOW AND CONSTANT SPEED-4 WHEELS INSIDE THE CORRIDORS


Start Light Procedure



LIGHTS OFF:



Extra Formation Lap












Time penalty-Starting procedure

For driving out of the start corridor before the lights have been switched off

- Penalty of 3 seconds for partly crossing the corridor
- Penalty of 10 seconds for completely getting out of the corridor





Starting Line

N.2 Pole Position

N.1 Jump Start Penalty 3 or 10 seconds!


VIDEO CONTROL



NEUTRALISATION

DURING A HEAT / RACE











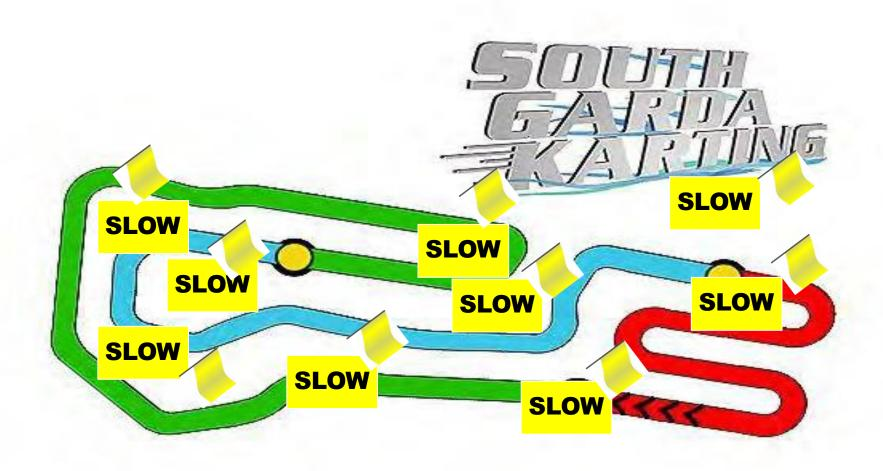


Slow Procedure

- One single Line behind the Leader
- No overtake
- Slow Speed

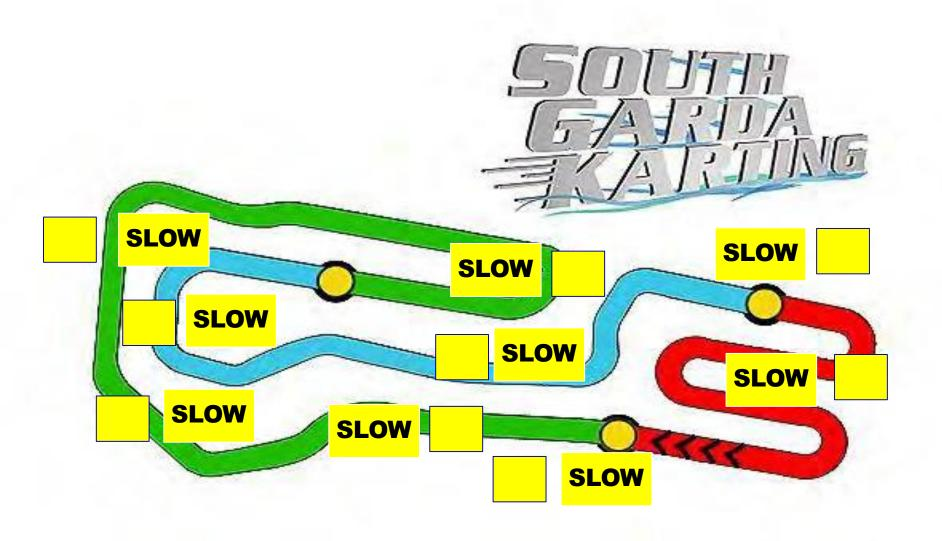


Slow Procedure



Neutralisation boards and waved yellow flags

Last lap of Neutralisation phase




MOTIONLESS YELLOW FLAGS AND SLOW BOARDS

SLOW PROCEDURE – Last Lap



Restart and end of Neutralisation phase



REMINDER: INCREASE SPEED GRADUALLY!
OVERTAKE BY RESTART IS ONLY ALLOWED
AFTER CROSSING THE LINE!!!!





h)Each lap completed during the neutralisation will be counted as a racing lap.

i)If the race finishes during the neutralisation, the karts will take the chequered flag as usual, without being allowed to overtake.

RED FLAGS



With slow speed back to the Servicing Parc or near MP n. 4 and STOP

RED FLAG - RESTART

- Race stopped less 2 Laps Restart original starting grid and original race distance
- Race stopped after 2 laps Less 75%
 ON TRACK: NO REPAIRS, OR EQUIPMENT CHANGES, NO NOSE RE-SET UNTIL CHECKED BY OFFICIALS

Restart under SLOW Procedure and front nose penalties will be taken into account!

Race stopped after 75%: race is finished








DIGITAL BOARD + FLAG/BOARD AT TRACKSIDE
















OVERTAKING IS FORBIDDEN IN THIS AREA

Yellow Flag/Green Flag





1 LAP to go in repair area!




975




- DURING THE PRE FINAL AND FINAL
- LEAVE THE CIRCUIT GO TO PARC FERME

975















Only for the Final – Starting grid on track Kart + driver + mechanic – 5'minutes before the start

 In the case of a "WET RACE", the choice of tyres will be left to the appreciation of the Drivers ; The Race Director reserving the right to use the Black Flag if he deems that a Driver's kart is fitted with the wrong set of tyres and that the Driver is too slow and dangerous for other Drivers .The use of "SLICK" tyres is therefore mandatory in any other case.



- In the case of a "WET RACE", the races might last up to 15 minutes plus one lap. When the time limit is reached the LAST LAP board will be shown to the leader and on the next lap the chequered flag will be waved.
- Art 6.5 RDS Karting Aci Sport 2024



- NO START UP OF THE FINGINES IN THE PADDOCK AND IN THE RESERVED AREAS FROM FRIDAY 15 MARCH!
- OFFENDERS WILL BE REPORTED TO THE STEWARDS.



OFFICIAL NOTICE BOARD

OUTSIDE THE STEWARDS OFFICE AND VIRTUAL ON WWW.TROFEOMARGUTTI.COM







- It's forbidden to circulate in the paddock and on the track with scooters, bicycles and similar!!
- Offenders will be reported to the stewards.



If you have any questions ask to the Officials of the event.

We wish you a very good meeting!